

PATIENT PROFILES X T A N D I in m C S P C

Indications

XTANDI is indicated for the treatment of patients with:

- nonmetastatic castration-sensitive prostate cancer (nmCSPC) with biochemical recurrence at high risk for metastasis (high-risk BCR)
- metastatic castration-sensitive prostate cancer (mCSPC)
- castration-resistant prostate cancer (CRPC)

Select Safety Information

Seizure occurred in 0.6% of patients receiving XTANDI in eight randomized clinical trials. In a study of patients with predisposing factors for seizure, 2.2% of XTANDI-treated patients experienced a seizure. It is unknown whether anti-epileptic medications will prevent seizures with XTANDI. Patients in the study had one or more of the following predisposing factors: use of medications that may lower the seizure threshold, history of traumatic brain or head injury, history of cerebrovascular accident or transient ischemic attack, and Alzheimer's disease, meningioma, or leptomeningeal disease from prostate cancer, unexplained loss of consciousness within the last 12 months, history of seizure, presence of a space occupying lesion of the brain, history of arteriovenous malformation, or history of brain infection. Advise patients of the risk of developing a seizure while taking XTANDI and of engaging in any activity where sudden loss of consciousness could cause serious harm to themselves or others. Permanently discontinue XTANDI in patients who develop a seizure during treatment.

Please see Important Safety Information on pages 14-15 and accompanying Full Prescribing Information in pocket.

Not actual patients or patient cases; content for illustrative purposes only.

LOW VOLUME

HIGH VOLUME

HIGH VOLUME



LOW VOLUME

TABLE OF CONTENTS

ARCHES Study Design 3
RAFAEL DE NOVO mCSPC, HIGH VOLUME 4
ANDRE DE NOVO MCSPC, LOW VOLUME
KEN RECURRENT MCSPC, HIGH VOLUME 8
FRANK RECURRENT MCSPC, LOW VOLUME 10
XTANDI Support Solutions [®] 12
Important Safety Information 14

Not actual patients or patient cases; content for illustrative purposes only.

Select Safety Information

Posterior Reversible Encephalopathy Syndrome (PRES) There have been reports of PRES in patients receiving XTANDI. PRES is a neurological disorder that can present with rapidly evolving symptoms including seizure, headache, lethargy, confusion, blindness, and other visual and neurological disturbances, with or without associated hypertension. A diagnosis of PRES requires confirmation by brain imaging, preferably MRI. Discontinue XTANDI in patients who develop PRES.

Please see Important Safety Information on pages 14-15 and accompanying Full Prescribing Information in pocket.

ARCHES STUDY DESIGN

in patients with **mCSPC**¹

mCSPC	
Patient enrollment ¹	1150
Eligibility criteria included ²	• mCSPC • ECOG Pe
Treatment ¹	XTANDI 16
Comparator ¹	Placebo +
Randomization ¹	1:1
Chemotherapy ¹	 Prior do Docetax
Stratification factors ¹	 Volume 1 63° Prior do 829
Baseline patient characteristics included ¹	 66% of p 12% of p which in ECOG Pe
reatment duration ¹	Treatment toxicity, or
Exclusion criteria included ³	Predisposi
Select endpoints ^{1,2}	 Primary: Seconda PSA und

ECOG, Eastern Cooperative Oncology Group; GnRH, gonadotropin-releasing hormone; PSA, prostate-specific antigen; RANKL, receptor activator of nuclear factor kappa B ligand. *Or after bilateral orchiectomy.¹

†Defined as metastases involving the viscera or, in the absence of visceral lesions, ≥ 4 bone lesions, ≥ 1 of which must be in a bony structure beyond the vertebral column and pelvic bone. ‡Radiographic disease progression was defined by identification of ≥ 2 new bone lesions on a bone scan with confirmation (Prostate Cancer Working Group 2 [PCWG2] criteria) and/or progression in soft-tissue disease.¹ §Radiographic progression-free survival was defined as the time from randomization to radiographic disease progression at any time or death within 24 weeks after study drug discontinuation.



The ARCHES trial assessed the efficacy and safety of **XTANDI** + GnRH therapy* vs placebo + GnRH therapy*

Performance Status of 0 or 1

 $60 \text{ mg/day} + \text{GnRH therapy}^* (n = 574)$

GnRH therapy* (n = 576)

ocetaxel use allowed xel-naive allowed

of disease

3% had high-volume[†] disease | 37% had low-volume disease

ocetaxel therapy for prostate cancer (none, 1 to 5, or 6 cycles)

2% had no prior docetaxel treatment | 18% had prior docetaxel treatment

patients had a Gleason score of ≥ 8 patients received concomitant bone-targeted agents (bisphosphonates or RANKL inhibitors), ncluded both prostate and non-prostate cancer indications

Performance Status of 0 (78%) or 1 (22%)

continued until radiographic disease progression[‡], start of new treatment, unacceptable r withdrawal


sing factors for seizure and clinically significant cardiovascular disease

y: radiographic progression-free survival§

lary: overall survival; time to start of new antineoplastic therapy; time to PSA progression; detectable rate; time to deterioration of urinary symptoms; health-related quality of life

DE NOVO mCSPC, HIGH VOLUME

OCCUPATION Re	staurant owner
LIFESTYLE LOV	e hiking
	and bike riding
MARITAL STATUS	Divorced



- **BELIEFS** *"I can't believe I have mCSPC. I've never heard of the disease, and I don't know anyone with the diagnosis. I want to learn more about mCSPC and treatment options."*
- ATTITUDES "I've read about cancer treatments from online forums. I know there are many options and it's important to learn about the side effects. I'm interested in learning from experts in the community."
- **GOAL** "My goal is to seek treatment that may help delay progression."

Not an actual patient testimonial; testimonial based on research of patients with similar disease states and stages discussed on page.

CLINICAL PROFILE

PROSTATE CANCER CLINICAL HISTORY

2 MONTHS AGO

- Visited urologist due to severe pain when urinating
- **Comorbidity:** type 2 diabetes
- No prior history of prostate cancer
- ► **PSA:** 17 ng/mL

CURRENT CLINICAL EVALUATION

- Diagnosis of de novo mCSPC with high-volume disease
- **ECOG Performance Status:** 0
- ► Gleason score: 8 (4 + 4)
- Prostate-specific membrane antigen (PSMA) positron emission tomography (PET) results: additional lesions including 2 metastases in sacral spine, 2 metastases in thoracic vertebral bones, and 2 metastases in the liver
- GnRH therapy initiated



Select Safety Information

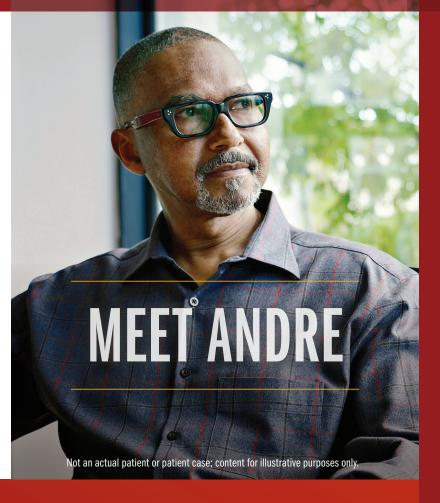
Hypersensitivity reactions, including edema of the face (0.5%), tongue (0.1%), or lip (0.1%) have been observed with XTANDI in eight randomized clinical trials. Pharyngeal edema has been reported in post-marketing cases. Advise patients who experience any symptoms of hypersensitivity to temporarily discontinue XTANDI and promptly seek medical care. Permanently discontinue XTANDI for serious hypersensitivity reactions.

Ischemic Heart Disease In the combined data of five randomized, placebo-controlled clinical studies, ischemic heart disease occurred more commonly in patients on the XTANDI arm compared to patients on the placebo arm (3.5% vs 2%). Grade 3-4 ischemic events occurred in 1.8% of patients on XTANDI versus 1.1% on placebo. Ischemic events led to death in 0.4% of patients on XTANDI compared to 0.1% on placebo. Monitor for signs and symptoms of ischemic heart disease. Optimize management of cardiovascular risk factors, such as hypertension, diabetes, or dyslipidemia. Discontinue XTANDI for Grade 3-4 ischemic heart disease.

Please see Important Safety Information on pages 14-15 and accompanying Full Prescribing Information in pocket.

DE NOVO mCSPC, LOW VOLUME

OCCUPATION	Businessman
IFESTYLE	Busy
W	ith frequent travel
MARITAL STATU:	s Married



BELIEFS "I'm still in shock and quite overwhelmed by my diagnosis. mCSPC and the treatment for it are unfamiliar to me. I want to learn more about mCSPC and treatment options."

- ATTITUDES "Sharing my questions with my doctor has helped me learn about treatment and lifestyle choices. Searching online for resources has been too much to digest."
- **GOAL** "My goal is to seek guidance from my doctor for an effective treatment option."

Not an actual patient testimonial; testimonial based on research of patients with similar disease states and stages discussed on page.

CLINICAL PROFILE

PROSTATE CANCER CLINICAL HISTORY

3 MONTHS AGO

- ► Visited emergency room due to severe back pain
- **Comorbidity:** hypertension
- No prior history of prostate cancer
- ► PSA: 6 ng/mL

CURRENT CLINICAL EVALUATION

- ► Diagnosis of de novo mCSPC with low-volume disease
- **ECOG Performance Status:** 0
- **Gleason score:** 8 (4 + 4)
- Conventional imaging results: positive pelvic lymph nodes, 1 metastasis in sacral spine, and 2 metastases in pelvic bones
- GnRH therapy initiated



Select Safety Information

Falls and Fractures occurred in patients receiving XTANDI. Evaluate patients for fracture and fall risk. Monitor and manage patients at risk for fractures according to established treatment guidelines and consider use of bone-targeted agents. In the combined data of five randomized, placebo-controlled clinical studies, falls occurred in 12% of patients treated with XTANDI compared to 6% of patients treated with placebo. Fractures occurred in 13% of patients treated with XTANDI and in 6% of patients treated with placebo.

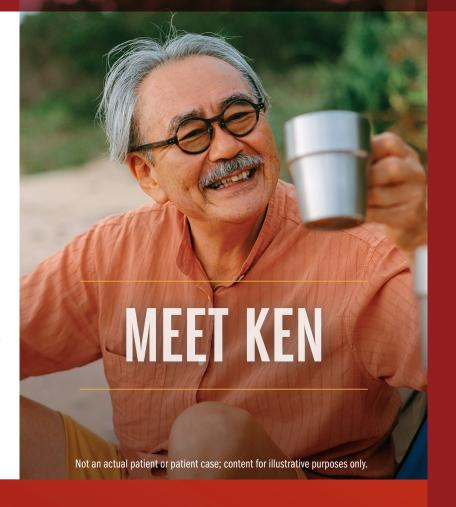
Embryo-Fetal Toxicity The safety and efficacy of XTANDI have not been established in females. XTANDI can cause fetal harm and loss of pregnancy when administered to a pregnant female. Advise males with female partners of reproductive potential to use effective contraception during treatment with XTANDI and for 3 months after the last dose of XTANDI.

Dysphagia or Choking Severe dysphagia or choking, including events that could be life-threatening requiring medical intervention or fatal, can occur due to XTANDI product size. Advise patients to take each capsule or tablet whole with a sufficient amount of water to ensure that all medication is successfully swallowed. Consider use of a smaller tablet size of XTANDI in patients who have difficulty swallowing. Discontinue XTANDI for patients who cannot swallow capsules or tablets.

Please see Important Safety Information on pages 14-15 and accompanying Full Prescribing Information in pocket.

RECURRENT mCSPC, HIGH VOLUME

NAME	Ken			AGE	72	
OCCUPATI	ON RE	etived	IT Pr	ofes	ssiono	1
LIFESTYLE	le	njoy fis	hing a	nd		
spe	nding	time	with m	y gra	andcl	nildren
MARITAL	STATUS	Marri	ied			
SUPPORT	My S	on-in-la	aw is n	ny ca	aregiv	/er



BELIEFS "While I hoped that the past treatment had worked for me, I am aware that everyone responds differently to different treatments. I understand it's important to work with my healthcare team to learn about treatment options that are compatible with my lifestyle."

- ATTITUDES "I've slowed down my routine after my diagnosis. Now, I make use of my time by seeking out support groups for men with my condition."
- GOAL "My goal is to live in the moment."

Not an actual patient testimonial; testimonial based on research of patients with similar disease states and stages discussed on page.

CLINICAL PROFILE

PROSTATE CANCER CLINICAL HISTORY

3 YEARS AGO

- Diagnosis of locally advanced/regional prostate cancer
- Comorbidity: mild chronic obstructive pulmonary disease
- **PSA:** 7 ng/mL at initial diagnosis
- ► **Gleason score:** 9 (5 + 4)
- Treated with radical prostatectomy

CURRENT CLINICAL EVALUATION

- ► Diagnosis of recurrent mCSPC with high-volume disease
- **ECOG Performance Status:** 1
- ▶ **PSA:** 5.4 ng/mL
- PET/magnetic resonance imaging (MRI) results: 2 metastases in the pelvic bones, 2 metastases in the thoracic spine, and 2 metastases in the liver
- GnRH therapy initiated



Select Safety Information


Adverse Reactions (ARs) In the data from the five randomized placebo-controlled trials, the most common ARs (\geq 10%) that occurred more frequently (\geq 2% over placebo) in XTANDI-treated patients were musculoskeletal pain, fatigue, hot flush, constipation, decreased appetite, diarrhea, hypertension, hemorrhage, fall, fracture, and headache. In the bicalutamide-controlled study, the most common ARs (\geq 10%) reported in XTANDI-treated patients were asthenia/fatigue, back pain, musculoskeletal pain, hot flush, hypertension, nausea, constipation, diarrhea, upper respiratory tract infection, and weight loss.

In AFFIRM, the placebo-controlled study of metastatic CRPC (mCRPC) patients who previously received docetaxel, Grade 3 and higher ARs were reported among 47% of XTANDI-treated patients. Discontinuations due to ARs were reported for 16% of XTANDI-treated patients. In PREVAIL, the placebo-controlled study of chemotherapy-naive mCRPC patients, Grade 3-4 ARs were reported in 44% of XTANDI patients and 37% of placebo patients. Discontinuations due to ARs were reported for 6% of XTANDI-treated patients. In TERRAIN, the bicalutamide-controlled study of chemotherapynaive mCRPC patients, Grade 3-4 ARs were reported in 39% of XTANDI patients and 38% of bicalutamide patients. Discontinuations with an AR as the primary reason were reported for 8% of XTANDI patients and 6% of bicalutamide patients.

Please see Important Safety Information on pages 14-15 and accompanying Full Prescribing Information in pocket.

RECURRENT mCSPC, LOW VOLUME

OCCUPATION	Retired cor	porate p	rofessional
LIFESTYLE	l enjoy gar	rdening	
	an	d reading	
MARITAL STA	TUS Married	with 3 c	hildren



BELIEFS *"I wasn't expecting the cancer to progress, but I understand that progression may not be completely avoided. I'm sure my doctor's recommendations will be helpful."*

- ATTITUDES "I discuss relevant information with my doctor to understand medical advice that's right for me. Keeping a positive attitude about my medical tests has helped me with decision-making."
- **GOAL** "My goal is to stay connected with my doctor to help my well-being."

Not an actual patient testimonial; testimonial based on research of patients with similar disease states and stages discussed on page.

CLINICAL PROFILE

PROSTATE CANCER CLINICAL HISTORY

6 YEARS AGO

- ► Diagnosis of locally advanced/regional prostate cancer
- **Comorbidity:** arthritis
- **PSA:** 5 ng/mL at initial diagnosis
- **Gleason score:** 7 (4 + 3)
- Treated with external beam radiation therapy

CURRENT CLINICAL EVALUATION

- ► Diagnosis of recurrent mCSPC with low-volume disease
- **ECOG Performance Status:** 1
- ▶ **PSA:** 7.4 ng/mL
- PET/computed tomography (CT) results: positive pelvic lymph nodes and 3 metastases in the pelvic bones
- GnRH therapy initiated



Select Safety Information

Adverse Reactions (ARs) (cont'd) In PROSPER, the placebo-controlled study of nonmetastatic CRPC (nmCRPC) patients, Grade 3 or higher ARs were reported in 31% of XTANDI patients and 23% of placebo patients. Discontinuations with an AR as the primary reason were reported for 9% of XTANDI patients and 6% of placebo patients.

In ARCHES, the placebo-controlled study of metastatic CSPC (mCSPC) patients, Grade 3 or higher ARs were reported in 24% of XTANDI-treated patients. Permanent discontinuation due to ARs as the primary reason was reported in 5% of XTANDI patients and 4% of placebo patients.

In EMBARK, the placebo-controlled study of nonmetastatic CSPC (nmCSPC) with high-risk biochemical recurrence (BCR) patients, Grade 3 or higher adverse reactions during the total duration of treatment were reported in 46% of patients treated with XTANDI plus leuprolide, 50% of patients receiving XTANDI as a single agent, and 43% of patients receiving placebo plus leuprolide. Permanent treatment discontinuation due to adverse reactions during the total duration of treatment as the primary reason was reported in 21% of patients receiving XTANDI plus leuprolide, 18% of patients receiving XTANDI as a single agent, and 10% of patients receiving placebo plus leuprolide.

Please see Important Safety Information on pages 14-15 and accompanying Full Prescribing Information in pocket.

MEET FRANK | RECURRENT mCSP

XTANDI SUPPORT SOLUTIONS[®]

XTANDI has broad formulary coverage, and **XTANDI Support Solutions** provides access and reimbursement support for your eligible patients prescribed **XTANDI**



SUPPORT FOR PATIENTS, REGARDLESS OF COVERAGE

Medicare Part D

- ~99% of Medicare Part D patients with mCSPC or CRPC can access XTANDI without delays due to step-therapy restrictions*4
- XTANDI Support Solutions can provide information about other resources that might be able to help[†]
- Formulary status does not imply safety or efficacy of any product. No comparisons should be made

are as follows:

The **XTANDI Patient Savings Program[‡]** is for eligible commercially

insured patients taking XTANDI tablets. The Program parameters

Patients will be enrolled in the Program for a 12-month period

Patients have a maximum copay assistance limit of \$7000 per

• Patients may pay as little as \$0 per prescription

• There are no income requirements

Assistance for Commercial Insurance Patients



Eligibility restrictions, terms, and conditions apply.

Uninsured

• The Astellas Patient Assistance Program provides XTANDI at no cost to patients who meet the program eligibility requirements^{||}

calendar year§



XTANDI Support Solutions can help your patients obtain XTANDI through our network of specialty pharmacies, help problem-solve financial assistance, and provide educational resources included with prescription delivery

*XTANDI national Medicare coverage status as of February 2023.⁴ Percentage is rounded to the nearest whole number and represents the percentage of patients with access to XTANDI as a first-line or a preferred option for the treatment of mCSPC or CRPC. First line indicates that XTANDI is covered without prior indication-specific therapy requirements. Preferred indicates that XTANDI is covered without prior indication-specific therapy requirements, and prior trial with XTANDI may be required before other therapies are covered. Prior authorization may be required. Please check with the health plan to verify coverage details. FORMULARY STATUS DOES NOT IMPLY SAFETY OR EFFICACY OF ANY PRODUCT. NO COMPARISONS SHOULD BE MADE. A product's placement on a plan formulary involves a variety of factors known only to the applicable plan and is subject to eligibility. Provider communication only-not approved for prescription drug plan member distribution. Formulary status is not a guarantee. Please verify co-pay, coinsurance, coverage, and updated information with the plan's sponsors. Information subject to change without notice. Astellas and Pfizer do not endorse any individual plans.

†XTANDI Support Solutions has no control over the decisions made by, and does not guarantee support from, independent third parties.

+By enrolling in the XTANDI Patient Savings Program ("Program"), the patient acknowledges that they currently meet the eligibility criteria and will comply with the following terms and conditions: The Program is for eligible patients with commercial prescription insurance coverage for XTANDI® (enzalutamide) and is good for use only with a valid prescription for the XTANDI tablet formulation. The Program is not valid for patients whose prescription claims are reimbursed, in whole or in part, by any state or federal government program, including, but not limited to, Medicaid, Medicare, Medigap, Department of Defense (DoD), Veterans Affairs (VA), TRICARE, Puerto Rico Government Insurance, or any state patient or pharmaceutical assistance program. Patients who move from commercial insurance to federal or state health insurance will no longer be eligible, and agree to notify the Program of any such change. Patients agree not to seek reimbursement from any health insurance or third party for all or any part of the benefit received by the patient through the Program. This offer is not conditioned on any past, present, or future purchase of XTANDI. This offer is not transferrable and cannot be combined with any other offer, free trial, prescription savings card, or discount. The full value of the Program benefits is intended to pass entirely to the eligible patient. This offer is not health insurance and is only valid for patients in the 50 United States, Washington DC, Puerto Rico, Guam, and Virgin Islands. This offer is not valid for cash paying patients. This Program is void where prohibited by law. No membership fees. It is illegal to sell, purchase, trade, counterfeit, duplicate, or reproduce, or offer to sell, purchase, trade, counterfeit, duplicate, or reproduce the card. This offer will be accepted only at participating pharmacies. Certain rules and restrictions apply. Astellas reserves the right to revoke, rescind, or amend this offer without notice. The Program has a maximum copay assistance limit of \$7,000 per calendar year. After the annual maximum on copay assistance is reached, patient will be responsible for the remaining out-of-pocket costs for XTANDI. Astellas may reduce or discontinue the copay assistance available under the Program if it determines an enrolled patient is subject to a program offered by a third-party payer or pharmacy benefit manager, or an agent of either, that adjusts patients' out-of-pocket cost-sharing obligations based on the copay assistance provided by this Program, or excludes the copay assistance provided under this Program from counting towards an enrolled patient's outof-pocket cost-sharing obligations ("maximizer" or "accumulator" program). The Program uses advanced logic to identify whether a claim for an enrolled patient is subject to a "maximizer" or "accumulator" program. Unless prohibited by law, Astellas may reduce the cost-sharing assistance available under the Program to a per claim maximum of \$25 if it determines a claim for an enrolled patient is subject to a "maximizer" or "accumulator" program.

§Subject to a maximum copay assistance limit of \$7,000 per calendar year. Unless prohibited by law, Astellas may reduce the cost-sharing assistance available under the Program to a per claim maximum of \$25 if it determines a claim for an enrolled patient is subject to a "maximizer" or "accumulator" program. || Program subject to eligibility requirements. Void where prohibited by law

ASK YOUR SALES REPRESENTATIVE ABOUT SAMPLING AND **VOUCHER PROGRAMS TO START NEW PATIENTS ON XTANDI**

Lab Abnormalities: Lab abnormalities that occurred in \geq 5% of patients, and more frequently (> 2%) in the XTANDI arm compared to placebo in the pooled, randomized, placebo-controlled studies are hemoglobin decrease, neutrophil count decreased, white blood cell decreased, hyperglycemia, hypermagnesemia, hyponatremia, hyperphosphatemia, and hypercalcemia.

Hypertension: In the combined data from five randomized placebo-controlled clinical trials, hypertension was reported in 14.2% of XTANDI patients and 7.4% of placebo patients. Hypertension led to study discontinuation in < 1% of patients in each arm

Please see Important Safety Information on pages 14-15 and accompanying Full Prescribing Information in pocket.



XTANDISupportSolutions.com 1-855-8XTANDI (1-855-898-2634)

Monday - Friday, 8 AM - 8 PM ET

Indications and Important Safety Information

Indications

XTANDI is indicated for the treatment of patients with:

- nonmetastatic castration-sensitive prostate cancer (nmCSPC) with biochemical recurrence at high risk for metastasis (high-risk BCR)
- metastatic castration-sensitive prostate cancer (mCSPC)
- castration-resistant prostate cancer (CRPC)

Important Safety Information

Warnings and Precautions

Seizure occurred in 0.6% of patients receiving XTANDI in eight randomized clinical trials. In a study of patients with predisposing factors for seizure, 2.2% of XTANDI-treated patients experienced a seizure. It is unknown whether anti-epileptic medications will prevent seizures with XTANDI. Patients in the study had one or more of the following predisposing factors: use of medications that may lower the seizure threshold, history of traumatic brain or head injury, history of cerebrovascular accident or transient ischemic attack, and Alzheimer's disease, meningioma, or leptomeningeal disease from prostate cancer, unexplained loss of consciousness within the last 12 months, history of seizure, presence of a space occupying lesion of the brain, history of arteriovenous malformation, or history of brain infection. Advise patients of the risk of developing a seizure while taking XTANDI and of engaging in any activity where sudden loss of consciousness could cause serious harm to themselves or others. Permanently discontinue XTANDI in patients who develop a seizure during treatment.

Posterior Reversible Encephalopathy Syndrome (PRES) There have been reports of PRES in patients receiving XTANDI. PRES is a neurological disorder that can present with rapidly evolving symptoms including seizure, headache, lethargy, confusion, blindness, and other visual and neurological disturbances, with or without associated hypertension. A diagnosis of PRES requires confirmation by brain imaging, preferably MRI. Discontinue XTANDI in patients who develop PRES.

Hypersensitivity reactions, including edema of the face (0.5%), tongue (0.1%), or lip (0.1%) have been observed with XTANDI in eight randomized clinical trials. Pharyngeal edema has been reported in post-marketing cases. Advise patients who experience any symptoms of hypersensitivity to temporarily discontinue XTANDI and promptly seek medical care. Permanently discontinue XTANDI for serious hypersensitivity reactions.

Ischemic Heart Disease In the combined data of five randomized, placebo-controlled clinical studies, ischemic heart disease occurred more commonly in patients on the XTANDI arm compared to patients on the placebo arm (3.5% vs 2%). Grade 3-4 ischemic events occurred in 1.8% of patients on XTANDI versus 1.1% on placebo. Ischemic events led to death in 0.4% of patients on XTANDI compared to 0.1% on placebo. Monitor for signs and symptoms of ischemic heart disease. Optimize management of cardiovascular risk factors, such as hypertension, diabetes, or dyslipidemia. Discontinue XTANDI for Grade 3-4 ischemic heart disease.

Falls and Fractures occurred in patients receiving XTANDI. Evaluate patients for fracture and fall risk. Monitor and manage patients at risk for fractures according to established treatment guidelines and consider use of bone-targeted agents. In the combined data of five randomized, placebo-controlled clinical studies, falls occurred in 12% of patients treated with XTANDI compared to 6% of patients treated with placebo. Fractures occurred in 13% of patients treated with XTANDI and in 6% of patients treated with placebo.

Embryo-Fetal Toxicity The safety and efficacy of XTANDI have not been established in females. XTANDI can cause fetal harm and loss of pregnancy when administered to a pregnant female. Advise males with female partners of reproductive potential to use effective contraception during treatment with XTANDI and for 3 months after the last dose of XTANDI.

Dysphagia or Choking Severe dysphagia or choking, including events that could be life-threatening requiring medical intervention or fatal, can occur due to XTANDI product size. Advise patients to take each capsule or tablet whole with a sufficient amount of water to ensure that all medication is successfully swallowed. Consider use of a smaller tablet size of XTANDI in patients who have difficulty swallowing. Discontinue XTANDI for patients who cannot swallow capsules or tablets.

Adverse Reactions (ARs)

In the data from the five randomized placebo-controlled trials, the most common ARs (\geq 10%) that occurred more frequently (\geq 2% over placebo) in XTANDI-treated patients were musculoskeletal pain, fatigue, hot flush, constipation, decreased appetite, diarrhea, hypertension, hemorrhage, fall, fracture, and headache. In the bicalutamide-controlled study, the most common ARs (\geq 10%) reported in XTANDI-treated patients were asthenia/fatigue, back pain, musculoskeletal pain, hot flush, hypertension, nausea, constipation, diarrhea, upper respiratory tract infection, and weight loss.

In AFFIRM, the placebo-controlled study of metastatic CRPC (mCRPC) patients who previously received docetaxel, Grade 3 and higher ARs were reported among 47% of XTANDI-treated patients. Discontinuations due to ARs were reported for 16% of XTANDI-treated patients. In PREVAIL, the placebo-controlled study of chemotherapy-naive mCRPC patients, Grade 3-4 ARs were reported in 44% of XTANDI patients and 37% of placebo patients. Discontinuations due to ARs were reported for 6% of XTANDI-treated patients. In TERRAIN, the bicalutamidecontrolled study of chemotherapy-naive mCRPC patients, Grade 3-4 ARs were reported in 39% of XTANDI patients and 38% of bicalutamide patients. Discontinuations with an AR as the primary reason were reported for 8% of XTANDI patients and 6% of bicalutamide patients.

In PROSPER, the placebo-controlled study of nonmetastatic CRPC (nmCRPC) patients, Grade 3 or higher ARs were reported in 31% of XTANDI patients and 23% of placebo patients. Discontinuations with an AR as the primary reason were reported for 9% of XTANDI patients. and 6% of placebo patients.

In ARCHES, the placebo-controlled study of metastatic CSPC (mCSPC) patients, Grade 3 or higher ARs were reported in 24% of XTANDI-treated patients. Permanent discontinuation due to ARs as the primary reason was reported in 5% of XTANDI patients and 4% of placebo patients.

In EMBARK, the placebo-controlled study of nonmetastatic CSPC (nmCSPC) with high-risk biochemical recurrence (BCR) patients, Grade 3 or higher adverse reactions during the total duration of treatment were reported in 46% of patients treated with XTANDI plus leuprolide, 50% of patients receiving XTANDI as a single agent, and 43% of patients receiving placebo plus leuprolide. Permanent treatment discontinuation due to adverse reactions during the total duration of treatment as the primary reason was reported in 21% of patients treated with XTANDI plus leuprolide, 18% of patients receiving XTANDI as a single agent, and 10% of patients receiving placebo plus leuprolide.

Lab Abnormalities: Lab abnormalities that occurred in \geq 5% of patients, and more frequently (> 2%) in the XTANDI arm compared to placebo in the pooled, randomized, placebo-controlled studies are hemoglobin decrease, neutrophil count decreased, white blood cell decreased, hyperglycemia, hypermagnesemia, hyponatremia, hypophosphatemia, and hypercalcemia.

Hypertension: In the combined data from five randomized placebo-controlled clinical trials, hypertension was reported in 14.2% of XTANDI patients and 7.4% of placebo patients. Hypertension led to study discontinuation in < 1% of patients in each arm.

Drug Interactions

Effect of Other Drugs on XTANDI Avoid coadministration with strong CYP2C8 inhibitors. If coadministration cannot be avoided, reduce the dosage of XTANDI.

Avoid coadministration with strong CYP3A4 inducers. If coadministration cannot be avoided, increase the dosage of XTANDI.

Effect of XTANDI on Other Drugs Avoid coadministration with certain CYP3A4, CYP2C9, and CYP2C19 substrates for which minimal decrease in concentration may lead to therapeutic failure of the substrate. If coadministration cannot be avoided, increase the dosage of these substrates in accordance with their Prescribing Information. In cases where active metabolites are formed, there may be increased exposure to the active metabolites.







Not actual patients or patient cases; content for illustrative purposes only.

References: 1. XTANDI [package insert]. Northbrook, IL: Astellas Pharma US, Inc. **2.** Armstrong AJ, Szmulewitz RZ, Petrylak DP, et al. ARCHES: a randomized, phase III study of androgen deprivation therapy with enzalutamide or placebo in men with metastatic hormone-sensitive prostate cancer. J Clin Oncol 2019;37(32):2974-86. **3.** Protocol for: Armstrong AJ, Szmulewitz RZ, Petrylak DP, et al. ARCHES: a randomized, phase III study of androgen deprivation therapy with enzalutamide or placebo in men with metastatic hormone-sensitive prostate cancer. J Clin Oncol 2019;37(32):2974-86.

Please see Important Safety Information on pages 14-15 and accompanying Full Prescribing Information in pocket.





© 2025 Astellas Pharma Inc. or its affiliates and Pfizer Inc. All rights reserved. Printed in USA All trademarks are the property of their respective owners. MAT-US-XTD-2024-01688 02/25